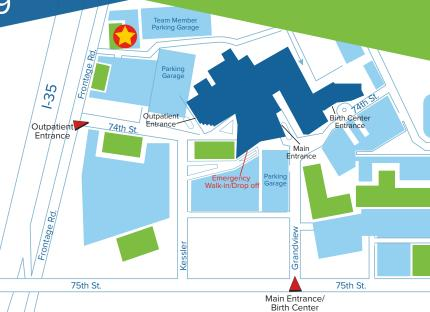
Pre-Procedure COVID-19 **Testing**

Thank you for choosing AdventHealth. To keep you, our team members and our providers safe, we are requiring a negative COVID-19 PCR test prior to the date of your procedure and surgery. Please follow the directions below for testing. All patients are required to test regardless of vaccination history or previous positive test result.



Testing Location

Prairie View Medical Building 7301 E. Frontage Rd. Shawnee Mission, KS 66204



Follow signs for Main Hospital Surgery/Procedure COVID-19 testing.

Testing is in the parking lot on the east side of the building. Please follow the **BLUE** lines for testing.

Testing Instructions

The COVID-19 test is a self-administered nasal swab. Follow signs for "Main Hospital Surgery/ Procedure COVID-19 testing" which will lead you to a silver box. Pull up next to the box and retrieve one (1) testing kit.

- Follow the directions on the package insert or back of this handout.
- Please print your name, date of birth, phone number, physician and date of procedure on the test tube label. Then place label on test tube.
- If your writing is not legible, your test will not be processed, causing your procedure or surgery to be rescheduled.

After you have collected a sample, drop the specimen in the designated location. Specimens are picked up twice a day, around noon and 6 pm. Please test between the hours of 7 am to 5:30 pm.

Timeline for Testing

You must test on the testing day below that correlates to the day of your surgery.

Day of surgery/induction	Must test on this day	Last Testing time
Sunday, Monday	Thursday	Before 5:30 pm
Tuesday	Friday	Before 5:30 pm
Wednesday	Monday	Before 5:30 pm
Thursday	Monday	Before 5:30 pm
Friday	Tuesday	Before 5:30 pm
Saturday	Wednesday	Before 5:30 pm

You will only be contacted if your COVID-19 test is positive. If you do not hear from our team, please show up for your procedure or surgery as instructed.

For questions, please call 913-676-2265, Monday to Friday, 8 am to 5:30 pm.

We will accept an outside COVID-19 test result if the test is a PCR test and is dated within three (3) days of your surgery date. Test results can be faxed to 913-225-9022.



Surgery/Procedure **COVID-19 Testing** Instructions

Name
Date of Birth
Phone Number
Physician Name
Date of Procedure

The COVID-19 test is a self-administered nasal swab. Please follow the steps below to complete your COVID-19 self-test.

- 1. Fill out your information on this form AND the sticker label. Please print legibly.
- 2. Follow the instructions for how to collect your sample.
- 3. Place the sticker label on the tube, then place the tube AND this form in the bag provided.
- 4. Place the bag in the collection bin.

Testing should be completed between the hours of 7 am to 5:30 pm, Monday through Friday, on the day that correlates with your surgery.

For questions, please call 913-676-2265, Monday to Friday, 8 am to 5:30 pm.

Day of surgery/induction	Must test on this day	Last Testing time
Sunday, Monday	Thursday	Before 5:30 pm
Tuesday	Friday	Before 5:30 pm
Wednesday	Monday	Before 5:30 pm
Thursday	Monday	Before 5:30 pm
Friday	Tuesday	Before 5:30 pm
Saturday	Wednesday	Before 5:30 pm

Specimen Collection



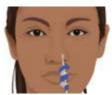
1 Open the collection kit. Of the two swabs one with the large tip.



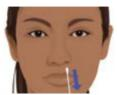
Remove the swab from container, being included, select the careful not to touch the soft end.



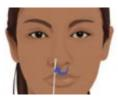
(3) Insert the entire absorbent tip of the swab into your nostril. Do not insert more than 3/4 inch into your nose.



A Slowly rotate the swab in a circular path against the inside of your nostril at least four times for 15 seconds.



Gently remove the swab.



6 Using the same swab repeat steps three through five in your other nostril.

Preparation of Sample for Return



 Place the swab in the tube and snap off the end at the break line. Tightly seal cap on tube.



Complete label provided. Affix label to tube as shown after completing collection.



Place the tube containing the swab in the biohazard bag and seal the bag.



Return specimen to AdventHealth with paperwork enclosed.

